

PRODUCT LINE OVERVIEW: RACO

Please request for specific products not cataloged.

Steel Boxes and Covers

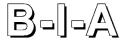
- Ceiling Fan Support Products
- ∘ 4" Round Ceiling Fan and Fixture Box Saddle Box® for Nonmetallic Sheathed Cable or Conduit 12.5 Cu. In.
- ∘ 4" Round Ceiling Fan Pan 1/2" deep Drawn with Conduit KO's 6.0 Cu. In.
- ∘ 4" Octagon Ceiling Fan Box 1-1/2" and 2-1/8" deep Drawn with Insider® Connector for Nonmetallic Sheathed Cable
- ∘ 4" Octagon Ceiling Fan Box 2-1/8" deep Drawn with Insider® Connector for Nonmetallic Sheathed Cable 21.5 Cu. In.
- · Replacement Hardware Fan Mounting Screws
- Remodeling Braces for Lighting Fixtures or Ceiling Fans Retro-brace with Box
- New Construction Braces for Lighting Fixtures or Ceiling Fans Kwik-brace with Box
- · Concrete Ring 4" deep for Ceiling Fan Support Gorilla Ring
- ∘ 3-1/2" Round Pan 1/2" deep Drawn with Nonmetallic Sheathed Cable Clamps 4.0 Cu. In.
- ∘ 3-1/2" Round Pan 11/16" deep Drawn with Nonmetallic Sheathed Cable Clamps 5.0 Cu. In.
- ∘ 4" Round Ceiling Fan and Fixture Pan 1/2" deep Drawn with Conduit KO's 6.0 Cu. In.
- ∘ 3-1/2" Round Cover
- 3-1/2" Octagon Boxes
- ∘ 3-1/2" Octagon Box 1-1/2" deep Drawn with Conduit KO's 11.8 Cu. In.
- 3-1/2" Octagon Box 1-1/2" deep Drawn with Nonmetallic Sheathed Cable Clamps 11.8 Cu. In.
- ∘ 3-1/2" Octagon Extension Ring 1-1/2" deep Drawn with Conduit KO's 11.8 Cu. In.
- 4" Octagon Boxes and Extensions
- ∘ 4" Octagon Box 1-1/2" deep Drawn with Conduit KO's 15.5 Cu. In.
- ∘ 4" Octagon Box with Bar Hanger 1-1/2" deep (inside) Drawn with Conduit KO's 15.5 Cu. In.
- ∘ 4" Octagon Box 1-1/2" deep Drawn with Nonmetallic Sheathed Cable Clamps 15.5 Cu. In.
- ∘ 4" Octagon with Bar Hanger 1-1/2" deep Drawn with Nonmetallic Sheathed Cable Clamps 15.5 Cu. In.
- ∘ 4" Octagon Box with Bar Hanger 1-1/2" deep Drawn with Armored Cable/metal Clad/flex Clamps 15.5 Cu. In.
- ∘ 4" Octagon Box 1-1/2" deep Drawn with Armored Cable/metal Clad/flex Clamps 15.5 Cu. In.
- ∘ 4" Octagon Box 2-1/8" deep (inside) Drawn with Conduit Knockouts 21.5 Cu. In.
- ∘ 4" Octagon Box 2-1/8" deep Drawn with Nonmetallic Sheathed Cable Clamps 21.5 Cu. In.
- ∘ 4" Octagon Extension Rings 1-1/2" deep Drawn with Conduit KO's 15.5 Cu. In.
- · Octagon and Round Covers
- · 4" Octagon and Round Covers
- Swivel Fixture, Support Covers
- ∘ 5" Round Steel Closure Plates
- 4" Square Boxes
- ∘ 4" Square 1-1/4" deep (inside) Drawn with Conduit KO's 18.0 Cu. In.
- \circ 4" Square 1-1/2" deep (inside) Drawn with Conduit KO's 21.0 Cu. In.
- \circ 4" Square 1-1/2" deep (inside) Welded with Conduit KO's 21.0 Cu. In.
- ∘ 4" Sq. Thru-the-wall Box 1-1/2" deep (inside) Drawn with Conduit KO's 22.5 Cu. In.
- ∘ 4" Square Bracketed Boxes 1-1/2" deep Welded with Conduit KO's 21.0 Cu. In.
- ∘ 4" Square 1-1/2" deep Welded with Armored Cable/metal Clad/flex Clamps 21.0 Cu. In.
- \circ 4" Square 1-1/2" deep Welded with Nonmetallic Sheathed Cable Clamps 21.0 Cu. In.
- 4" Square Extension Rings and 4" Square Plenum Boxes
- ∘ 4" Square Extension Rings 1-1/2" deep (inside) Drawn with Conduit KO's 22.5 Cu. In.
- ∘ 4" Square Plenum Boxes & Cover 1-1/2" & 2-1/8" deep (inside) Drawn with Conduit KO's
- ∘ 4" Square 2-1/8" deep (inside) Welded with Conduit KO's 30.3 Cu. In.
- ∘ 4" Square 2-1/8" deep Welded with Conduit KO's 30.3 Cu. In.
- \circ 4" Square 2-1/8" deep with Nonmetallic Sheathed Cable Clamps 30.3 Cu. In.
- ∘ 4" Square 2-1/8" deep with Armored Cable/metal Clad/flex Clamps 30.3 Cu. In.
- 3-3/4" Square Boxes and 4" Square Retro Ring
- ∘ 3-3/4" Square, Large Capacity Boxes 3-1/2" deep Welded with Conduit KO's
- ∘ 4" Square Retro-rings
- 4" Square Covers
- 4" Square Covers
- 4" Square Device and Tile Covers Single Device
- Swivel Fixture Covers



ട്ടി⊐്∧ Product Information

PRODUCT LINE OVERVIEW: RACO

- 4" Square Covers and Partitions
- ∘ 4" Square Combination Device and Tile Covers Two Device
- ∘ Low Voltage Partitions for 1-1/2" & 2-1/8" Deep
- 4" Square Exposed Work Covers
- 4" Square Surface Covers Raised 1/2"
- 4-11/16" Square Boxes
- ∘ 4-11/16" Square Boxes 1-1/2" deep Drawn with Conduit KO's 29.5 Cu. In.
- ∘ 4-11/16" Square Boxes 2-1/8" deep Welded with Conduit KO's 42.0 Cu. In.
- ∘ 4-11/16" Square Boxes 2-1/8" deep Welded with Armored Cable/metal Clad/flex Clamps 42.0 Cu. In.
- 4-11/16" Square Covers and Extensions
- ∘ 4-11/16" Square Extension 1-1/2" deep (inside) Drawn with Conduit KO's 29.5 Cu. In.
- $_{\,^{\circ}}$ 4-11/16" Square Extension 2-1/8" deep (inside) Drawn with Conduit KO's 43.0 Cu. In.
- 4-11/16" Square Covers
- ∘ 4-11/16" Square Fixture Combination Device and Tile Covers Single Device
- 4-11/16" Square Covers
- ${\scriptstyle \circ}$ 4-11/16" Square Combination Device and Tile Covers Two Device
- ∘ 4-11/16" Square Surface Covers Raised 1/2"
- Handy Boxes
- ∘ 4" x 2" Handy Boxes 1-1/2" deep (inside) Welded with Conduit KO's 11.5 Cu. In.
- ∘ 4" x 2" Handy Boxes 1-7/8" deep (inside) Drawn with Conduit KO's 13.0 Cu. In.
- ∘ 3-3/4" x 1-9/16" Industrial Handy Box & Cover 1-1/2" deep (inside) Drawn with Conduit KO's 7.3 Cu. In.
- ∘ 4" x 2" Handy Boxes 2-1/8" deep (inside) Welded with Conduit KO's 16.5 Cu. In.
- Handy Box Covers and Extensions
- ∘ 4" x 2" Handy Box Covers 2-5/16" Wide x 4-3/16" Length
- ∘ 4" x 2" Handy Box Extension 1-1/2" deep (inside) Welded with Conduit KO's 11.5 Cu. In.
- ∘ 4" x 2" Handy Box Extension 1-7/8" deep (inside) Drawn with Conduit KO's 13.0 Cu. In.
- Switch Boxes
- ∘ 3-3/4" x 2" Switch Boxes 1" deep Nongangable with Nonmetallic Sheathed Cable Clamps 6.5 Cu. In.
- ∘ 4" x 4" Switch Box 1" deep Nongangable with Nonmetallic Sheathed Cable Clamps 14.8 Cu. In.
- ∘ 3" x 2" Switch Box 1-1/2" deep Gangable with Conduit KO's 7.5 Cu. In.
- ∘ 3" x 2" Switch Box 1-1/2" deep Nongangable with Nonmetallic Sheathed Cable Clamps 7.5 Cu. In.
- ∘ 3" x 2" Switch Box 2" deep Gangable with Conduit KO's 10.0 Cu. In.
- ∘ 3" x 2" Switch Box 2" deep Gangable with Nonmetallic Sheathed Cable Clamps 10.0 Cu. In.
- ∘ 3" x 2" Switch Box 2" deep Gangable with Armored Cable/metal Clad/flex Clamps 10.0 Cu. In.
- ∘ 3" x 2" Switch Box 2-1/8" deep Nongangable "snap In Clip" "old Work" with Conduit KO's 11.0 Cu. In.
- ∘ 3" x 2" Switch Boxes 2-1/4" deep Gangable Beveled Corners with Nonmetallic Sheathed Cable Clamps 10.5 Cu. In.
- \circ 3" x 2" Switch Boxes 2-1/2" deep Gangable with Conduit KO's 12.5 Cu. In.
- \circ 3" x 2" Switch Box 2-1/2" deep Nongangable with Conduit KO's 12.5 Cu. In.
- ∘ 3" x 2" Switch Boxes 2-1/2" deep Gangable with Nonmetallic Sheathed Cable Clamps 12.5 Cu. In.
- ∘ 3" x 2" Switch Boxes 2-1/2" deep Nongangable with Nonmetallic Sheathed Cable Clamps 12.5 Cu. In.
- 3" x 2" Switch Boxes 2-1/2" deep Gangable with Armored Cable/metal Clad/flex Clamps 12.5 Cu. In.
- ∘ 3" x 2" Switch Box 2-1/2" deep Nongangable with Armored Cable/metal Clad/flex Clamps 12.5 Cu. In.
- ∘ 3" x 2-1/8" Switch Box 2-27/32" deep Nongangable with Armored Cable/metal Clad/flex Clamps 15.8 Cu. In.
- \circ 3" x 2-1/8" Switch Box 2-27/32" deep Nongangable with Nonmetallic Sheathed Cable Clamps 15.8 Cu. In.
- ∘ 3" x 2" Switch Boxes 2-3/4" deep Gangable with Conduit KO's 14.0 Cu. In.
- ∘ 3" x 2" Switch Boxes 2-3/4" deep Gangable with Nonmetallic Sheathed Cable Clamps 14.0 Cu. In.
- ∘ 3" x 2" Switch Boxes 2-3/4" deep Gangable with Armored Cable/metal Clad/flex Clamps 14.0 Cu. In.
- ∘ 3" x 2" Switch Boxes 3-1/2" deep Gangable with Nonmetallic Sheathed Cable Clamps 18.0 Cu. In.
- ∘ 3" x 2" Switch Boxes 3-1/2" deep Gangable with Armored Cable/metal Clad/flex Clamps 18.0 Cu. In.
- ∘ 3" x 2" Switch Boxes 3-1/2" deep Gangable with Conduit KO's 18.0 Cu. In.



ട്ടി⊐്∧ Product Information

PRODUCT LINE OVERVIEW: RACO

- Switch Boxes and Wall Plates
- ∘ 4" Square Two Device Switch Box 2-1/8" deep Drawn with Conduit KO's 30.3 Cu. In.
- · 4" Square Two-device Wall Plates
- Switch Boxes and Partitions
- · Multi-device Switch Boxes 2-1/2" deep Welded with Conduit KO's
- Gang Boxes
- ∘ Gang Boxes 1-5/8" & 2-1/2" deep Welded with Conduit KO's
- Covers and Partitions
- · Flat, Blank Covers for Gang Boxes
- Device Covers for Gang Boxes Raised 3/4"
- Low Voltage Partition for Gang Boxes
- Steel Concrete Rings
- · Concrete Rings
- Hung Ceiling Box 3-1/2" Deep
- · Concrete Ring Back Plates/covers and Adapter Ring
- Masonry Boxes and Partitions
- ∘ Masonry Boxes 2-1/2" deep Nongangable with Conduit KO's
- ∘ Masonry Boxes 3-1/2" deep Nongangable with Conduit KO's
- · Masonry Boxes Gangable with Conduit KO's
- Low Voltage Partition for Masonry Boxes
- Universal Protector Plates
- Raised 3/4" for Device and Wire Protection
- · Flat for Wire Protection
- Flat for Wire Protection (gangable)
- ∘ Raised 3/4" for Control Device and Wire Protection
- · Flat for Low Voltage Wire Protection
- Box Support Products
- ∘ Non-adjustable Box Mounting Brace for 4" and 4-11/16" Square Box
- ∘ Adjustable Box Mounting Brace for 4" and 4-11/16" Square Box
- · Leg Extender
- Two-point Box Mounting Brackets
- Fixed Position Box Mounting Brackets
- ∘ Box Mounting Bracket for 3" x 2" Switch Boxes
- Low Voltage Mounting Bracket
- Floor Mounted Box Support
- · Accessories for Steel Boxes
- · Adjustable Bar Hangers
- · Box-Loc® Metal Stud Clip
- Far Side Box Support
- · Switch Box Support "Old Work Saddle"
- · Grip-loktm "old Work" Switch Box Support
- Switch Box Accessories
- · Old Work Switch Box Clips
- · Add-a-depth Ring Extends Switch Box Set Too deep In Wall
- · Cable Protector
- · Grounding Pigtails
- · Grounding Screws and Clips

ട്ടി⊐്∧ Product Information

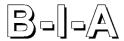
PRODUCT LINE OVERVIEW: RACO

Please request for specific products not cataloged.

- Non-metallic Cable Boxes
- Single-gang with Captive Nails for Nonmetallic Sheathed Cable
- Two-gang with Captive Nails for Wood Studs for Nonmetallic Sheathed Cable
- Multi-gang with Captive Nails for Metal or Wood Studs for Nonmetallic Sheathed Cable
- \circ Single-gang with Brackets for Metal or Wood Studs for Nonmetallic Sheathed Cable
- Old Work Boxes for Nonmetallic Sheathed Cable
- ∘ 4" Square with Captive Nails for Metal* or Wood Studs for Nonmetallic Sheathed Cable
- ∘ 3-1/2" Round Ceiling with Captive Nails for Nonmetallic Sheathed Cable
- 4" Round Ceiling with Captive Nails for Nonmetallic Sheathed Cable
- · Single-gang Shallow, Fast Wire
- Vapor Barrier Switch Box 2-1/4" W. x 3-3/4" H. x 2-3/4" D.
- ∘ Vapor Barrier 2-gang Switch Box 4-1/8" W. x 3-5/8" H. x 2-3/4" D.
- ∘ Vapor Barrier 3-gang Switch Box 5-7/8" W. x 3-5/8" H. x 2-3/4" D.
- ∘ Vapor Barrier 4" Round Ceiling Box 2-1/4" D.
- ∘ Vapor Barrier 4" Round Ceiling Fan Box 2-39/64" D.
- Non-metallic Ceiling Cable Boxes
- ∘ 3-1/2" Round Ceiling Set-up for Spanning From Joist To Joist for Nonmetallic Sheathed Cable
- ${\scriptstyle \circ}$ 4" Round Ceiling Set-up for Spanning From Joist To Joist for Nonmetallic Sheathed Cable
- ∘ 4" Round Ceiling Fan/fixture Box for Nonmetallic Sheathed Cable or Conduit
- ENT Non-metallic Boxes
- Single-gang Metal or Wood Studs for ENT
- 4" Square Metal or Wood Studs for ENT
- ∘ 4" Round Ceiling Box for ENT
- ∘ 4" Round Ceiling Set-up for Spanning From Joist To Joist for ENT
- Non-metallic Box Accessories
- ∘ 4-1/8" Square/ 4" Round Covers/plaster Rings/partitions
- Ent Conduit Strap

Floor Boxes

- for Concrete Pour Nonmetallic
- · Round Floor Box and Accessories Nonmetallic
- Floor Box Kits, Covers and Flanges
- Floor Box Cover Assembly Kits Nonmetallic
- Replacement Covers and Carpet Flanges Nonmetallic
- Floor Box Covers and Flanges
- ∘ Round Covers, Brass 3-7/8" Dia.
- Floor Box Cover Flange Kit
- Carpet Flanges
- · Tile Flange
- · Flush Cap Rings
- for Wood Floors
- Single Receptacle Assembly
- Duplex Receptacle Assembly
- Receptacle-display Type for Use In Dry Locations Brass Plate and Threaded Plug
- Floor Box/Plate Assembly/Gasket, Brass Plate and Threaded Plug Floor Box for Non-metallic Sheathed Cable or Conduit
- for Concrete Pour Round
- Fully-adjustable Floor Box Stamped Steel
- Fully-adjustable Floor Box Cast Iron
- for Concrete Pour Rectangular
- · Single-gang Floor Box Fully-adjustable, Stamped Steel
- · Single-gang Floor Box Fully-adjustable, Cast Iron
- · Two-gang Floor Box Fully-adjustable, Cast Iron
- · Three-gang Floor Box Fully-adjustable, Cast Iron



_്വ¬്∧ Product Information

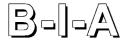
PRODUCT LINE OVERVIEW: RACO

Please request for specific products not cataloged.

- Floor Box Covers and Flanges
- Rectangular Floor Box Brass Covers
- Rectangular Clear Polycarbonate and Brass Carpet Flanges
- Floor Box Accessories
- · Abandon Plugs Brass
- Replacement Cover Flange & Adjustable Collars
- Low-profile Service Pedestal Housing Single Service for Power or Voice/data
- Voice/data Combinations
- Power Combinations

Commercial Fittings

- EMT Fittings
- · Set Screw Connectors Steel
- · Set Screw Couplings Steel
- · Compression Connectors Steel
- · Compression Couplings Steel
- · Compression Fittings Uninsulated Connectors, Raintight, Steel
- · Compression Fittings Insulated Connectors, Raintight, Steel
- · Compression Fittings Couplings, Raintight, Steel
- Indenter Connectors, Insulated Throat Connectors Steel
- Indenter Connectors, Uninsulated Connectors Steel
- · Indenter Couplings Steel
- Indenter Tools Forged Steel
- Set Screw Connectors Die Cast Zinc
- Set Screw Couplings Die Cast Zinc
- 90 Degree Handy Ells Die Cast Zinc Couplings
- 90 Degree Handy Ells Die Cast Zinc Connectors
- · Compression Connectors Die Cast Zinc
- · Compression Couplings Die Cast Zinc
- Compression Offset Connectors Die Cast Zinc
- 90 Degree Short Angle Connectors Malleable Iron
- ∘ Two-piece Connectors Die Cast Zinc
- EMT RIGID Couplings Threaded/compression Steel
- EMT RIGID Couplings Set Screw Steel
- EMT Flex Couplings Squeeze/compression Malleable Iron
- ∘ EMT Flex Couplings Screw-in/compression Die Cast Zinc
- · Clampbacks Malleable Iron
- · One Hole Push-on Straps Stamped Steel
- Two Hole Straps Stamped Steel
- · One Hole Straps Malleable Iron
- · Nail-up Straps Stamped Steel



PRODUCT LINE OVERVIEW: RACO

- RIGID and IMC Fittings
- Set Screw Connectors Steel
- Set Screw Couplings Steel
- Uninsulated Compression Connectors Steel/malleable Iron
- · Compression Couplings Steel/malleable Iron
- 90 Degree Short Elbows Malleable Iron
- 90 Degree Handy Ells Threaded Connectors Die Cast Zinc
- · Hinged Couplings Malleable Iron
- · Three-piece Couplings Steel
- RIGID EMT Couplings Threaded/compression Steel
- · RIGID EMT Couplings Set Screw Steel
- RIGID Flex Couplings Malleable Iron Squeeze/threaded
- ∘ Threaded Hubs Insulated Throat Die Cast Zinc
- · Reducing Bushings Steel
- · Reducing Bushings Iron
- · Locknuts Steel
- · Non UL Locknuts Steel
- · Bonding Locknuts Steel
- · Sealing Locknuts Steel
- · Bushings Malleable Iron
- · Insulating Bushings Polypropylene
- · Insulated Bushings Malleable Iron
- Insulated Grounding Bushings Lay-in Lug Malleable Iron
- Insulated Grounding Bushings Feed-thru Lug Malleable Iron
- 150°C Insulated Grounding Bushings Lay-in Lug Malleable Iron
- One Hole Push-on Straps Stamped Steel
- · One Hole Straps Malleable Iron
- · Two Hole Straps Stamped Steel
- · Clamp Backs Malleable Iron
- Liquidtight Conduit and Cord Connectors
- Straight Connectors Insulated and Uninsulated Steel/malleable Iron
- ∘ 45 Degree Connectors Insulated and Uninsulated Malleable Iron
- $_{\circ}$ 90 Degree Connectors Insulated and Uninsulated Malleable Iron
- Straight Connectors Insulated with Ground Lug Steel/malleable Iron
- ∘ 45 Degree Connectors Insulated with Ground Lug Steel/malleable Iron
- ∘ 90 Degree Connectors Insulated with Ground Lug Steel/malleable Iron
- · Straight Connectors Nylon for Type B Conduit
- ∘ Swivel Lok® Multi Position Connectors Nylon for Type B Conduit
- · Straight Connectors Nylon for Extra Flexible Tubing
- ∘ Swivel Lok® Multi Position Connectors Nylon for Extra Flexible Tubing
- · Straight Connectors Steel Malleable Iron
- 90 Degree Connectors Malleable Iron
- Straight Connectors Nylon
- Straight Connectors Aluminum
- Straight Squeeze Connectors Insulated Malleable Iron
- Straight Squeeze Connectors Uninsulated Malleable Iron
- ∘ 90 Degree Squeeze Connectors Insulated and Uninsulated Malleable Iron
- Straight Squeeze Connectors Uninsulated Die Cast Zinc
- ∘ 45 Degree Squeeze Connectors Uninsulated Malleable Iron Die Cast Zinc
- 90 Degree Squeeze Connectors Uninsulated Die Cast Zinc
- · Connectors Screw-in Uninsulated Die Cast Zinc
- · Couplings Screw-in Die Cast Zinc
- Set Screw Connector Die Cast Zinc
- Clamp Type Connector Die Cast Zinc
- Duplex Connector Die Cast Zinc



PRODUCT LINE OVERVIEW: RACO

- Flexible Metal Conduit Fittungs
- ∘ Flex RIGID Combination Couplings Malleable Iron
- Flex EMT Combination Couplings Squeeze Malleable Iron
- Flex EMT Combination Couplings Screw-in/compression Die Cast Zinc
- · Nail-up Straps Steel
- Armored Cable Connectors
- Set Screw Connectors Die Cast Zinc
- · Clamp Type Connectors Die Cast Zinc
- Squeeze Type Connectors Uninsulated Die Cast Zinc
- 90 Degree Squeeze Connectors Insulated Throat Malleable Iron
- 90 Degree Squeeze Connectors Uninsulated Malleable Iron
- 90 Degree Squeeze Connectors Uninsulated Die Cast Zinc
- Duplex Connectors Die Cast Zinc
- Metal Cable Clad Connectors
- Redi-Loc® Connectors Connectors for MCI, AC and HCF Cables Steel
- · Connectors for MCI, AC and HCF Cables Steel
- Redi-Loc® Duplex Connector for MCI, AC and HCF Cables Steel
- · Clamp Type Connectors Die Cast Zinc
- · Duplex Connectors Die Cast Zinc
- Non-metallic Sheated Cable Connectors
- The Insider® for Use with Nonmetallic Sheathed Cable
- · Clamp Type Die Cast Zinc
- · Cable Protector Steel
- Service Enrance Fittings
- Entrance Heads Clamp Type for RIGID/IMC or EMT Aluminum
- Entrance Heads Clamp Type for SEU Cable Aluminum
- Underground Feeder (UF) Connectors Liquid Tight Aluminum
- · UF Connectors Liquid Tight Nylon
- · UF Connectors Liquid Tight Steel
- · Service Entrance Cable Connectors Liquid Tight Die Cast Zinc
- · Connectors for Oval Cable Die Cast Zinc
- · Connectors for Oval or Round Cable Die Cast Zinc
- · Straps Steel
- Miscellaneous Fittings
- Ground Clamps for Bare Ground Wires Bronze Alloy
- Ground Clamps for Bare Armored Ground Wire Bronze Alloy
- ∘ Ground Clamps for 1/2" RIGID Conduit Bronze Alloy
- ∘ Ground Clamps for 3/4" RIGID Conduit Bronze Alloy
- · Knockout Seals One-piece Steel
- · Knockout Seals Two-piece Steel
- · Beam Clamps Steel Malleable Iron
- · Cable Protector Steel
- · Reducing Washers Steel
- ∘ 3/4" Offset Nipples Die Cast Zinc
- Uninsulated Nipples Die Cast Zinc
- · Conduit Hangers with Bolts Steel




PRODUCT LINE OVERVIEW: RACO

Please request for specific products not cataloged.

Bell® Weatherproof Boxes, Covers, and Lighting

- Single Gang Boxes, Die Cast Aluminum
- ∘ 2" Deep, with Lugs Three Threaded Outlets 4-1/2" x 2-3/4"
- ∘ 2" Deep, with Lugs Four Threaded Outlets 4-1/2" x 2-3/4"
- ∘ 2" Deep, with Lugs Five Threaded Outlets 4-1/2" x 2-3/4"
- \circ 2-5/8" Deep, with Lugs Three Threaded Outlets 4-1/2" x 2-3/4"
- Single Gang Extensions and Adapters, Die Cast Aluminum
- ∘ Single-gang Extension 4-1/2" x 2-3/4" x 1" Deep
- ∘ Single-gang Extension Adapters 5-1/4" x 3-1/2" x 1-1/2" deep Two Threaded Outlets
- ∘ Single-gang Extension Adapters 5-1/4" x 3-1/2" x 1-1/2" deep Six Threaded Outlets
- Single Gang Extension Adapters
- ∘ Swing-arm Extension Adapters 5-1/4" x 3-1/2" x 1-1/2" deep Two Threaded Outlets
- ∘ Swing-arm Extension Adapters 5-1/4" x 3-1/2" x 1-1/2" deep Six Threaded Outlets
- Two Gang Boxes, Die Cast Aluminum
- ∘ 2" Deep, with Lugs Three Threaded Outlets 4-1/2" x 4-1/2"
- ∘ 2" Deep, with Lugs Four Threaded Outlets 4-1/2" x 4-1/2"
- ∘ 2" Deep, with Lugs Five Threaded Outlets 4-1/2" x 4-1/2"
- ∘ 2" Deep, with Lugs Seven Threaded Outlets 4-1/2" x 4-1/2"
- ∘ 2-5/8" Deep, with Lugs Five Threaded Outlets 4-1/2" x 4-1/2"
- Multi Gang Boxes and Extensions, Die Cast Aluminum
- ∘ Two-gang Extension 4-21/32" x 4-21/32" x 1-1/32" Deep
- ∘ Three-gang Box 2-5/8" Deep, with Lugs Seven Threaded Outlets 4-1/2" x 6-3/8"
- Round Splice Boxes and Extension Adapters, Die Cast Aluminum
- ∘ 4" Round Splice Box Five Threaded Outlets 1-1/2" Deep
- ∘ 4" Round Extension Adapter Four Threaded Outlets 1-1/2" Deep
- ∘ 4" Round Cover
- Specialty Boxes and Covers
- · Weatherproof Housing 2" Deep, Telephone Use
- Mini Snap Cover and Receptacle 3" x 2" x 1-1/8" Deep
- Rayntite SRT Single Gang Weatherproof-While-In-Use Covers, Polycarbonate
- · Single-gang Standard Depth
- · Single-gang Deep
- Rayntite SRT Two Gang Weatherproof-While-In-Use Covers, Polycarbonate
- Two-gang Standard Depth
- Two-gang Deep
- Rayntite Single Gang Device Covers, Die Cast Aluminum
- Horizontal Mount
- · Vertical Mount Padlockable
- Rayntite Two Gang Device Covers, Die Cast Aluminum
- · Vertical Mount Padlockable
- Single Gang Device Covers
- · Horizontal Device Mount
- · Horizontal Box Mount
- · Vertical Device Mount Vertical - Box Mount
- Device Kits
- · Device Kits Horizontal Mount
- Single Gang Blank Covers and Mini-plate
- · Blank Covers Device Mount
- Blank Covers Box Mount
- Mini-plate
- Two Gang Device Covers
- Device Mount
- Box Mount



PRODUCT LINE OVERVIEW: RACO

- Two and Three Gang Device Covers
- Three-gang Device Cover Box Mount
- Three-gang Blank Cover Box Mount
- · Two-gang Blank Cover Device Mount
- Single Gang Lever Switch Covers
- Single-gang Switch Covers Vertical Device Mounted
- Two Gang Lever Switch Covers
- · Two-gang Switch Covers Device Mounted
- Three Gang Lever Switch Cover and Replacement Switch
- · Three-gang Switch Cover Device Mount
- · Lever Switch Cover Accessories
- Cluster Covers, Die Cast
- · Rectangular Cluster Covers
- ∘ 4" Round Cluster Covers
- Lamp Holders, Die Cast
- Lampholders and Accessories for 75-150 Watt Par 38 Lamps
- Architectural Lampholders for 75-150 Watt Par 38 Lamps
- Portable Lampholder Assembly
- Bullet Lampholders for 75-150 Watt Par 38 and R-40 Lamps
- Lamp Holder Combinations
- Rectangular Cover Combinations for 75-150 Watt Par 38 Lamps
- ∘ 4" Round Cover Combinations for 75-150 Watt Par 38 Lamps
- Light Kits
- Rectangular Light Kits for 75-150 Watt Par 38 Lamps
- ∘ 4" Round Light Kits for 75-150 Watt Par 38 Lamps
- Garden Lights, Die Cast Zinc
- ∘ Incandescent Type Threaded 1/2" Npt 18" Leads
- · Replacement Globes for Garden Lights
- Photocell Nite Switch Automatic Controls 2000 Watts
- Closure Pluas
- ∘ 5" Round Closure Plates Steel
- Box Mounting Lugs & Screws
- · Rectangular Box/cover Gaskets
- Specialty Switches
- Pull-chain Switches for Lamps and Ceiling Fixtures
- · Variable-speed Pull-chain Switches for Ceiling Fans
- · All-angle Pull-chain for Ceiling Fixtures
- · Snap-in Rocker Switches for Range Hood and Appliances
- · Rotary Canopy Switch for Lamps and Appliances
- · Maintained Contact Push-button Canopy Switch for Lamps and Appliances
- Maintained Contact Slide Switch for Lamps and Appliances
- · Contact Push-button Switches for Bells and Buzzers
- Push Button Switch for Lamps and Appliances
- Extra Heavy-duty Bat Handle Toggle Switch
- Heavy-duty Bat Handle Toggle Switch
- Extra Heavy-duty Bat Handle Toggle Switch
- Medium-duty Bat Handle Toggle Switch
- · Medium-duty Bat Handle Toggle Switch with Wire Leads
- Medium-duty Ball Handle Toggle Switch with Wire Leads
- Medium-duty Ball Toggle
- Toggle Boot
- · Specialty Switch Assortment